



LESSON SPARK

THE BEAUTY OF OUR NAMES



HENKES, K. (1991). CHRYSANTHEMUM. HARPERCOLLINS.
HTTPS://BOOKS.GOOGLE.CA/BOOKS?ID=QHXHAAAAMAAJ



Øŋ

Q(j

Ø0

Q()

Ŋ

OO

Qŋ

Qŋ

90

Øĵ



Q(I

Q (I

Q ()

Q (I

Qn

Q(j

THE BEAUTY OF OUR NAMES

\$/ ||||||| \$/ |||||| \$/ |||||| \$/ ||||| \$/ ||||| \$/ ||||| \$/ ||||| \$/ ||||| \$/ |||||

Big Idea(s): What will students understand after the lesson is over (enduring understandings)?

"Everyone has a unique story to share" (British Columbia Ministry of Education, 2016, p. 2).

"Stories and other texts help us learn about ourselves and our families" (British Columbia Ministry of Education, 2016, p. 2).

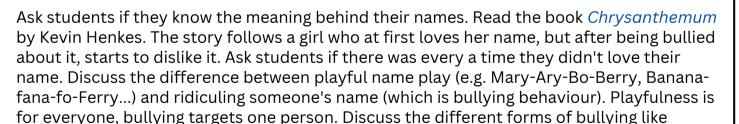
Curricular Competencies: What students will do (activities to deepen understanding / product)

"Recognize the importance of story in personal, family, and community identity" (British Columbia Ministry of Education, 2016, p. 2).

Content: what students will know (knowledge, definitions, theories, laws)

Understand "elements of story" (British Columbia Ministry of Education, 2016, p. 2).

Structure / Activity:



Talk about how special each person's name is and how there is only one person like them in the whole world! Why should we love our names? How are they a part of our identity? How do we manage when someone has a longer or harder to pronounce name than ours?

cyberbullying. **Extend**: You can watch *What's Cyberbullying?* with your students.

Have students ask their families how they got their names. These can be shared stories in class the next day. For an in class art project have students bubble write their names on a large sheet of paper and colour it as they wish (solid colour, pattern, objects etc.) and decorate their drawing with things that they love. Display these drawings in the class as a reminder of how differently beautiful everyone is. Invite students to "write back" by adding something they love about each others' names on their name-art.







ccej-sfu.ca

The Teaching Against Islamophobia series was developed with support from the Law Foundation of BC and the Centre for Comparative Muslim Studies at SFU.

This Lesson Spark was developed by Tala Adlouni.